(d, 1 H, J = 10.8 Hz), 3.51 (d, 1 H, J = 10.8 Hz), 4.29 (dq, 1 H, J = 6.10 Hz), 10.3 (br s, 1 H). Anal. Calcd for $C_{11}H_{17}O_3l$: C, 40.78; H, 5.29; l, 39.17. Found: C, 41.02; H, 5.38; l, 38.82.

Acknowledgment. We are pleased to acknowledge support of this work by the National Science Foundation through Grant CHE-8704836. We are also grateful to IBM Instruments for donation of an LC/9533 high-pressure liquid chromatography system and J&W Scientific, Inc., for providing the 0.25-mm DB210 capillary GC column.

Supplementary Material Available: X-ray crystallographic data for iodolactone 13 and iodotetrahydrofuran 18 (6 pages). Ordering information is given on any current masthead page.

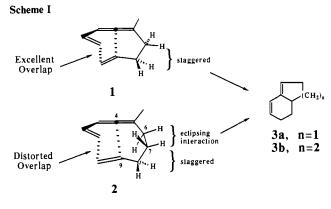
An Enantioselective Central-Axial-Central Chiral Element Transfer Process Leading to a Concise Synthesis of (+)-Sterpurene: Intramolecular Diels-Alder Reactions of Vinylallene Sulfoxides^{1a,b}

Richard A. Gibbs, Karin Bartels, Robert W. K. Lee,^{1c} and William H. Okamura*

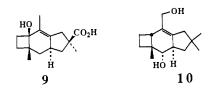
Contribution from the Department of Chemistry, University of California, Riverside, California 92521. Received September 2, 1988

Abstract: The intramolecular Diels-Alder (IMDA) reaction of vinylallene sulfoxide 19 as the diene component occurs in a rapid and stereoselective manner at room temperature to give tricyclic 20 in good yield. Sulfoxide 19 cyclizes ~ 140 times faster than the corresponding hydrocarbon 15a. It was also shown that *gem*-dimethyl substitution on the tether linking the vinylallene and vinyl group accelerates the rate of cyclization by only a factor of ~ 2.6 . Treatment of enantiomerically enriched diene propargyl alcohol 6 with benzenesulfenyl chloride gave vinylallene sulfoxide 4 which cyclized in a highly enantio- and diastereoselective fashion to afford optically active tricyclic sulfoxide 5. Sulfoxide 5 was converted in two steps to the novel sesquiterpene fungal metabolite (+)-sterpurene, thus establishing its absolute configuration. By use of 2D NMR techniques, most of the proton and carbon signals in the ¹H and ¹³C NMR spectra of sterpurene (8) and the precursor diene 33 were assigned.

The intramolecular Diels-Alder (IMDA) reaction has been the subject of numerous synthetic and mechanistic studies,² but there has been a relative paucity of work on the vinylallene³ variant of this reaction.⁴ Although the intermolecular⁵ vinylallene Diels-Alder reaction appears to have been first reported in 1960, the first definitive example of a vinylallene IMDA reaction was not







reported until 1982.^{4a} Inspection of Dreiding models of the hydrindane precursor 1 and the decalin precursor 2 (Scheme I) suggests that the cyclization of 1 should be considerably more facile than that of 2 due to the distorted overlap and eclipsing interactions present in the conformation of 2 leading to the decalin system 3b. In contrast, there is excellent overlap (and no eclipsing interactions) in the conformation of 1 leading to the hydrindane system 3a. Moreover, because of the shorter tether in 1 compared to that in 2, cyclization of 1 should be entropically facilitated. A brief inquiry into this matter by Snider suggests that the cyclization of a vinylallene system to give a hydrindane is more facile than that of the homologous vinylallene leading to the decalin system.^{4c,6}

^{(1) (}a) A preliminary account of this paper has appeared. See: Gibbs, R. A.; Okamura, W. H. J. Am. Chem. Soc. **1988**, 110, 4062. (b) This paper is taken in part from the Ph.D. Dissertation of R. A. Gibbs, University of California, Riverside, CA, August 1988. (c) Analytical Chemical Instrument Facility, UC Riverside.

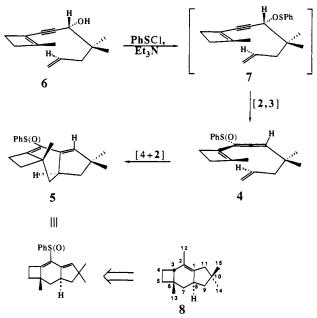
⁽²⁾ For reviews, see: (a) Craig, D. Chem. Soc. Rev. 1987, 16, 187. (b) Fallis, A. G. Can. J. Chem. 1984, 62, 183. (c) Ciganek, E. Org. React. 1984, 32, 1.

⁽³⁾ For reviews of the chemistry of vinylallenes, see: (a) Egenburg, I. Z. Russ. Chem. Rev. 1978, 47, 470. (b) Okamura, W. H. Acc. Chem. Res. 1983, 16, 81.

⁽⁴⁾ Vinylallene IMDA reactions: (a) Deutsch, E. A.; Snider, B. B. J. Org. Chem. 1982, 47, 2682. (b) Deutsch, E. A.; Snider, B. B. Tetrahedron Lett. 1983, 24, 3701. (c) Snider, B. B.; Burbaum, B. W. J. Org. Chem. 1983, 48, 370. (d) Reich, H. J.; Eisenhart, E. K. J. Org. Chem. 1984, 49, 5282. (e) Reich, H. J.; Eisenhart, E. K.; Olson, R. E.; Kelly, M. J. J. Am. Chem. Soc. 1986, 108, 7791. (f) Keck, G. E.; Kachensky, D. F. J. Org. Chem. 1986, 51, 2487. Iwai (ref 4g; and later Ollis, ref 4h) proposed that certain cyclization reactions proceeded via a vinylallene IMDA, but later studies by Garratt and Neoh (ref 4i) showed that these reactions proceeded via a stepwise, biradical mechanism: (g) Iwai, I.; Ide, J. Chem. Pharm. Bull. 1964, 12, 1094. (h) Bartlett, A. J.; Laird, T.; Ollis, W. D. J. Chem. Soc., Perkin Trans I 1975, 1315. (i) Garratt, P. J.; Neoh, S. B. J. Org. Chem. 1979, 44, 2667. Intramolecular Diels-Alder reactions of allenes as dienophiles are also known: (j) Hayakawa, K.; Yasukouchi, T.; Kanematsu, K. Tetrahedron Lett. 1987, 28, 5895. (k) Hayakawa, K.; Ohsuki, S.; Kanematsu, K. Tetrahedron Lett. 1987, 28, 5895. (k) Hayakawa, K.; Ohsuki, S.; Kanematsu, K. Tetrahedron Lett. 1987, 28, 5895. (k) Hayakawa, K.; Ohsuki, S.; Kanematsu, K. Tetrahedron Lett. 1987, 28, 5895. (k) Hayakawa, K.; Ohsuki, S.; Kanematsu, K. Tetrahedron Lett. 1987, 28, 5895. (k) Hayakawa, K.; Ohsuki, S.; Kanematsu, K. Tetrahedron Lett. 1987, 28, 5895. (k) Hayakawa, K.; Ohsuki, S.; Kanematsu, K. Tetrahedron Lett. 1987, 28, 5895. (k) Hayakawa, K.; Ohsuki, S.; Kanematsu, K. Tetrahedron Lett. 1987, 28, 5895. (k) Hayakawa, K.; Ohsuki, S.; Kanematsu, K. Tetrahedron Lett. 1987, 28, 5895. (k) Hayakawa, K.; Ohsuki, S.; Kanematsu, K. Tetrahedron Lett. 1986, 26, 4363. (m) Saxton, H. M.; Sutherland, J. K.; Whaley, C. J. Chem. Soc., Chem. Commun. 1987, 1449. (n) For a biosynthetic proposal involving a vinylallene IMDA, see: Schreiber, S. L.; Kiessling, L. L. J. Am. Chem. Soc. 1988, 110, 631; Tetrahedron Lett. 1989, 30, 433.

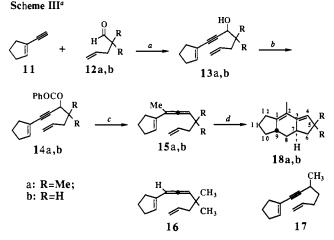
⁽⁵⁾ Intermolecular vinylallene Diels-Alder reactions: (a) Jones, E. R. H.;
Lee, H. H.; Whiting, M. C. J. Chem. Soc. 1960, 341. (b) For other examples, see ref 3a. (c) For a recent paper, see: Reich, H. J.; Eisenhart, E. K.;
Whipple, W. L; Kelly, M. J. J. Am. Chem. Soc. 1988, 110, 6432.

Scheme II



However, a systematic examination of the hydrindane producing vinylallene IMDA reaction has not been carried out, particularly in connection with taking advantage of the chirality of the allene. Indeed, of the previously reported studies of chiral allanes in cyclization reactions,⁷ only a few have been directed toward synthetic goals.^{7j,m} Accordingly, we have initiated a systematic investigation of the Diels-Alder reaction and other pericyclic processes of allenes in order to develop insight into structureactivity patterns and to apply these processes in a manner that will take advantage of the axial chiral element present in substituted allenes.

It was expected that due to the rigid nature of the vinylallene moiety, the IMDA reaction of a vinylallene would proceed in a completely stereoselective fashion. As shown in Scheme II, vinylallene 4 should undergo an IMDA reaction to afford only tricyclic sulfoxide 5 with an anti ring junction between rings A and $C.^8$ This implies that if the precursor propargyl alcohol 6 were prepared in an enantioselective manner, then its central chiral element would be transferred to the axial chiral element of 4^{9-11}



^a(a) 11, n-BuLi, Et₂O, 0 °C, 30 min; 12a,b, 0 °C to room temperature, 2 h (13a, 96%; 13b, 60%); (b) PhCOCl, DMAP, pyridine, room temperature, 3 h (14a, 92%; 14b, 80%); (c) MeMgBr, Cul, LiBr, THF, 0 °C to room temperature, 7 h (15a, 50%; 15b, 50%); (d) 15a, C_6H_6 , reflux, 4 h (95%); 15b, isooctane, reflux, 3 h (94%).

and subsequently to the two new central chiral elements in 5 in an entirely selective manner. It was the main goal of this study to demonstrate the feasibility of this type of chiral element transfer⁸ process by applying this method to the preparation of a substance whose absolute stereochemistry could be easily established. In this connection, we were attracted to the unusual 4/6/5 tricyclic sesquiterpene (+)-sterpurene (8),¹²⁻¹⁵ a metabolite of the fungus Stereum purpureum, the causitive agent of the so called "silver leaf disease" of a variety of shrubs and trees. Besides sterpurene, the related metabolites sterpuric acid $(9)^{12,15c}$ and 7,12-dihydroxysterpurene (10) have also been isolated and characterized (Chart I).¹⁴⁶ It was anticipated that the tricyclic sulfoxide 5 could be readily transformed into optically active sterpurene (8).

Besides providing the full experimental details of the preliminary communication, we describe new results concerning structural effects on the reactivity profile of the IMDA reaction in a model system (5/6/5 skeleton) related to the sterpurene (4/6/5) system. In particular, we have examined the effects of gem-dimethyl and sulfoxide substituents on the vinylallene IMDA reaction, and these results are described first.

⁽⁶⁾ The cyclizations of homologous non-allenic trienes to afford a decalin system and a hydrindane system occurred under similar conditions (150 °C, 24 h for the hydrindane case vs 155 °C, 45 h for the decalin case). (a) Roush, W. R.; Gillis, H. R.; Ko, A. I. J. Am. Chem. Soc. 1982, 104, 2269. (b) Roush, W. R.; Hall, S. E. J. Am. Chem. Soc. 1981, 103, 5200.

^{(7) [2 + 2]} Allene-allene and allene-olefin cycloaddition reactions: (a) Moore, W. R.; Bach, R. D.; Ozretich, T. M. J. Am. Chem. Soc. 1969, 91, 5918. (b) Baldwin, J. E.; Roy, U. V. J. Chem. Soc., Chem. Commun. 1969, 1225. (c) Gajewski, J. J.; Black, W. A. Tetrahedron Lett. 1970, 899. (d) Becker, D.; Nagler, M.; Harel, Z.; Gillon, A. J. Org. Chem. 1983, 48, 2584. [2+2] Allene-ketene cycloaddition reactions: (e) Bertrand, M.; Gras, J.-L.; Gorê, J. Tetrahedron Lett. 1972, 1189. (f) Weyler, W., Jr.; Byrd, L. R.; Caserio, M. C.; Moore, H. W. J. Am. Chem. Soc. 1972, 94, 1027. (g) Bertrand, M.; Gras, J.-L.; Gorē, J. Tetrahedron Lett. 1972, 2499. (h) Duncan, W. G.; Weyler, W. J.; Moore, H. W. Tetrahedron Lett. 1973, 4391. (i) Bertrand, M.; Gras, J.-L.; Gore, J. Tetrahedron 1975, 31, 857. (j) Bertrand, M.; Gras, J.-L. Tetrahedron 1974, 30, 793. Diels-Alder reactions: (k) Agosta, W. C. J. Am. Chem. Soc. 1964, 86, 2638. (i) Barbarella, G.; Cinquini, M.; Colonna, S. J. *Chem. Soc.*, *Perkin Trans. 1* 1980, 1646. (m) Oppolzer, W.; Chapuis, C. *Tetrahedron Lett.* 1983, 24, 4665. Oxidative cyclization: (n) Bertrand, M.; Dulcere, J. P.; Gil, G. Tetrahedron Lett. 1977. 4403. (o) Gramain, J.-C.; Kergomard, A.; Renard, M. F.; Veschambre, H. J. Org. Chem. 1985, 50, 120. Intramolecular heteroene reactions: (p) Bertrand, M.; Roumestant, M. L.; Sylvestre-Panthet, P. Tetrahedron Lett. 1981, 22, 3589. (q) Bertrand, M.; Cavallin, B.; Roumestant, M.-L.; Sylvestre-22, 3589. (q) Bertrand, M.; Cavallin Panthet, P. Isr. J. Chem. 1985, 26, 95.

⁽⁸⁾ This kind of sequential central-axial-central chiral element transfer process appears to be precedented only by the example recently reported by this laboratory. (a) Okamura, W. H.; Peter, R.; Reischl, W. J. Am. Chem. Soc. 1985, 107, 1034. (b) For further studies on the electrocyclization of allenyldienes, see: Elnagar, H. Y.; Okamura, W. H. J. Org. Chem. 1988, 53, 3060

^{(9) (}a) For examples of the intramolecular transfer of a central chiral element to an axial chiral element, see ref 10 and: Meyers, A. I.; Wettlaufer, D. G. J. Am. Chem. Soc. 1984, 106, 1135 and references cited therein. (b) For a discussion of stereochemical nomenclature, see: Mislow, K.; Siegel, J. J. Am. Chem. Soc. 1984, 106, 3319.

 ^{(10) (}a) Braverman, S.; Stabinsky, Y. Isr. J. Chem. 1967, 5, 125. (b)
 Smith, G.; Stirling, C. J. M. J. Chem. Soc. C 1971, 1530. (c) Cinquini, M.;
 Colonna, S.; Cozzi, F.; Stirling, C. J. M. J. Chem. Soc., Perkin Trans. 1 1976, 2061

^{(11) (}a) In our experience, the pericyclic transformations (e.g., the sulfenate ester-sulfoxide rearrangement, ref 10) of chiral propargyl alcohols to chiral allenes represent a more reliable approach to achieving complete enantioselectivity in the preparation of allenes than an alternative procedure involving an $S_N 2'$ displacement, ref 3a. (b) Haces, A.; van Kruchten, E. M. G. A.; Okamura, W. H. Isr. J. Chem. 1985, 26, 140. (c) Pirkle, W. H.;
Boeder, C. W. J. Org. Chem. 1978, 43, 1950.
(12) Ayer, W. A.; Saeedi-Ghomi, M. H.; Van Engen, D.; Tagle, B.;

⁽¹²⁾ Ayer, W. A., Saccar-Orioni, M. T., Van Engen, D., Tagle, D.,
Clardy, J. Tetrahedron 1981, 37, suppl. no. 1, 379.
(13) (a) Isolation of sterpurene: Ayer, W. A.; Saeedi-Ghomi, M. H. Can.
J. Chem. 1981, 59, 2536. For a review of fungal sesquiterpenes, see: (b) Ayer,
W. A.; Browne, L. M. Tetrahedron 1981, 37, 2199.

⁽¹⁴⁾ Biosynthetic studies on sterpurenes: (a) Ayer, A. W.; Nakashima, T. T.; Saeedi-Ghomi, M. H. Can. J. Chem. 1984, 62, 531. (b) Abell, C.; Leech, A. P. Tetrahedron Lett. 1987, 28, 4887. (c) Abell, C.; Leech, A. P. Tetrahedron Lett. 1988, 29, 4337

⁽¹⁵⁾ Synthesis of racemic sterpurene: (a) Murata, Y.; Ohtsuka, T.; Shirahama, H.; Matsumoto, T. Tetrahefon Lett. 1981, 22, 433. (b) Moëns, L.; Baizer, M. M.; Little, R. D. J. Org. Chem. 1986, 51, 4497. Synthesis of racemic sterpuric acid: (c) Paquette, L. A.; Lin, H.-S.; Coghlan, M. J. Tetrahedron Lett. 1987, 28, 5017. See, also: Paquette, L. A.; Lin, H.-S.; Gunn, B. P.; Coghlan, M. J. J. Am. Chem. Soc. 1988, 110, 5818. (d) For the synthesis of a related sesquiterpene (sterepolide), see: Trost, B. M.; Chung, J. Y. L. J. Am. Chem. Soc. 1985, 107, 4586.

Results and Discussion

Model Systems. Because of the ready availability of enyne 11¹⁶ and aldehydes of the type 12,¹⁷ vinylallenes leading to the 5/6/5ring system were selected for study. Propargyl alcohols of the type 13 were easily prepared in good yield (Scheme III). Treatment of 13a (13b) with benzoyl chloride and catalytic N,N-(dimethylamino)pyridine (DMAP) in pyridine afforded benzoate 14a (14b), which was converted to the desired vinylallene 15a (15b) via an $S_N 2'$ displacement with excess MeMgBr·LiBr·CuI using the reaction conditions described by MacDonald and coworkers.¹⁸ The allene 15a was purified (separated from the reduction product 16,19 which was the major contaminant) by preparative HPLC and then used directly in the cycloaddition studies. The desmethylallene 15b was similarly purified, but, in this case, the major byproduct was the enyne 17, a product of a formal $S_N 2$ displacement.

During the purification of 15a, small amounts of IMDA cyclization product 18a could be detected, suggesting that the desired cyclization occurred slowly even at room temperature. In order to quantitatively determine the half-life of the cyclization reaction, a small sample of vinylallene 15a was heated in an NMR tube in C_6D_6 at 78 °C. The half-life for the Diels-Alder cyclization reaction was determined (by ¹H NMR) to be \sim 33 min at this temperature. The half-life of 15a in CDCl₃ at room temperature (23 °C) was determined to be \sim 91 h. This is an exceptionally rapid rate for an uncatalyzed, unactivated IMDA reaction. As discussed earlier, the facility of this process may be attributed to the notion that vinylallenes such as 15a are topographically especially well suited to undergo an IMDA reaction to afford hydrindanes (Scheme I). In contrast, Houk and Lin found that the cyclization of 1,3,8-nonatriene to afford a hydrindane system was only 45% complete after 90 h at 162 °C.²⁰ For preparative purposes, 15a was heated at 80 °C (refluxing C_6H_6) for 4 h to afford **18a** as a single diastereomer (¹H and ¹³C NMR spectrum) in 95% yield.

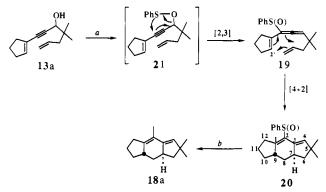
It was found that the cyclization of desmethyl $15b^{21}$ to afford 18b was complete after 3 h at 100 °C (refluxing isooctane). Since the cyclization of 15b to afford 18b was complete (94% isolated yield of 18b) after only 3 h at ~ 100 °C, the IMDA reaction of the gem-dimethylvinylallene 15a was less than ~ 4 times faster than the IMDA reaction of 15b. In more quantitative experiments, it was determined that the half-life of IMDA cyclization of 15b was ~87 min at 78 °C (C_6D_6). Thus, the gem-dimethyl effect affords only an \sim 2.6 acceleration in rate at 78 °C. This appears surprising in view of the fact that gem-dimethyl substitution typically accelerates cyclization reactions by a factor of $10^2 - 10^{3.22}$ For example, Jung recently reported that in a furan IMDA reaction, gem-dimethyl substitution caused a rate acceleration of up to $\sim 10^{3}$.^{23,24} However, Boeckmann and Ko found that in

(21) Prepared from 12b as indicated in Scheme III (see: Montgomery, L.
K.; Matt, J. W. J. Am. Chem. Soc. 1967, 89, 6556).
(22) (a) Allinger, N. L.; Zalkow, V. J. Org. Chem. 1960, 25, 701. (b) Dale, J. J. Chem. Soc. 1963, 93. (c) DeTar, D.-L. F.; Luthra, N. P. J. Am. Chem. Soc. 1980, 102, 4505.



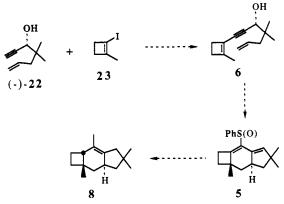
⁽²⁴⁾ For related studies on intramolecular Diels-Alder reactions, see: (a) Sternbach, D. D.; Rossana, D. M.; Onan, K. D. Tetrahedron Lett. 1985, 26, 591.
 (b) Gschwend, H. W.; Meier, H. P. Angew. Chem., Int. Ed. Engl. 1972, 11, 294.
 (c) Gschwend, H. W.; Lee, A. O.; Meier, H.-P. J. Org. Chem. 1973, 38, 2169.
 (d) Shea, K. J.; Burke, L. D.; England, W. P. J. Am. Chem. Soc. 1988, 110, 860.
 (e) Cauwberghs, S.; De Clercq, P. J.; Tinant, B.; De Clercq, P. J.; Tinant, B.; De Clercq, P. D.; Tinant, B. J. P. Tetrahedron Lett. 1988, 29, 2493. (f) Tobia, D.; Rickborn, B. J. Org. Chem. 1987, 52, 2611.

Scheme 1V^a



^a(a) PhSCl, Et₃N, CH₂Cl₂, -78 °C, 2 h; room temperature, 5 h (85%); (b) MeMgBr, Ni(dppp)Cl₂, THF, reflux, 19 h (57%).

Scheme V



another system, introduction of a gem-dimethyl group in the chain linking the diene and dienophile caused a rate acceleration by a factor of only ~ 4 ,²⁵ very similar to the present vinylallene case. A rationale for the origin of this variation is incomplete at this time, and further studies are in progress.

A sulfoxide-substituted model system (racemic) was also investigated. Propargyl alcohol 13a, when treated with benzenesulfenyl chloride in the presence of triethylamine^{10,26} at -78 °C followed by stirring the mixture for 5 h at room temperature, afforded diene sulfoxide 20 (isolated in 85% yield as a mixture of two sulfoxide diastereomers, i.e., epimeric at sulfur) as depicted in Scheme IV. The ratio of diastereomer A (less polar isomer) to diastereomer B (more polar isomer) was 1.0-12.7 (by integration of appropriate signals of the ¹H NMR spectrum of the crude mixture).

The structure of sulfoxide 20 was assigned primarily on the basis of the similarity of its spectral data to that of sulfoxide 5, which was converted into sterpurene (vide infra). Further confirmation of the structure of 20 was provided by its conversion to 18a with methyl magnesium bromide and nickel [1,3-bis(diphenylphosphine)propane] dichloride [(Ni(dppp)Cl₂].²⁷ The hydrocarbon diene 18a proved to be identical with the product obtained from the IMDA reaction of vinylallene 15a.

In order to determine the half-life for the IMDA reaction of vinylallene sulfoxide 19, propargyl alcohol 13a was treated with benzenesulfenyl chloride as described above with the exception that the reaction was worked up after $\sim 1/2$ h at room temperature. The ¹H NMR of the crude reaction mixture showed a mixture of vinylallene 19 and the two diastereomers of 20. The structure of vinylallene 19 was assigned on the basis of the similarity of

⁽¹⁶⁾ Brandsma, L. Preparative Acetylenic Chemistry; Elsevier: Amsterdam, 1971; p 137.

^{(17) (}a) Brannock, K. C. J. Am. Chem. Soc. 1959, 81, 3379. (b) Salomon, R. G.; Ghosh, S. Org. Synth. 1984, 62, 125. (18) MacDonald, T. L.; Reagan, D. R.; Brinkmeyer, R. S. J. Org. Chem.

^{1980. 45. 4740.}

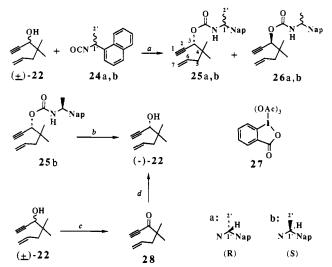
^{(19) (}a) Dollat, J.-M.; Luche, J.-L.; Crabbě, P. J. Chem. Soc., Chem. Commun. 1977, 761. (b) Crabbě, P.; Barreiro, E.; Dollat, J.-M.; Luche, J.-L. J. Chem. Soc., Chem. Commun. 1976, 183. (c) Baret, P.; Barreiro, E.; Greene, A. E.; Luche, J.-L.; Teixeira, M.-A.; Crabbe, P. Tetrahedron 1979, 35. 2931.

⁽²⁰⁾ Lin, Y.-T.; Houk, K. N. Tetrahedron Lett. 1985, 26, 2269.

⁽²⁵⁾ Boeckman, R. K., Jr.; Ko, S. S. J. Am. Chem. Soc. 1982, 104, 1033. (26) van Kruchten, E. M. G. A.; Okamura, W. H. Tetrahedron Lett. 1982, 23, 1019.

^{(27) (}a) Wenkert, E.; Ferreira, T. W.; Michelotti, E. L. J. Chem. Soc., Chem. Commun. 1979, 637. (b) Okamura, H.; Miura, M.; Takei, H. Tetrahedron Lett. 1979, 43.

Scheme VI^a



^a (a) Me₂NCH₂CH₂OH, PhH, reflux, 48 h (25a, 39%; 25b, 40%); (b) HSiCl₃, Et₃N, PhH, room temperature, 48 h (76%); (c) 27, CH₂-Cl₂, room temperature, 1 h (84%); (d) Darvon alcohol-LiAlH₄, Et₂O, -78 °C, 9 h; room temperature, 14 h (65%).

its ¹H NMR to that of the vinylallene sulfoxide 4 (vide infra). The mixture of 19 and 20 in CDCl₃ in an NMR tube was maintained at room temperature, and the ¹H NMR was recorded at various time intervals. In this manner, the half-life for the sulfoxide variant of the vinylallene intramolecular Diels-Alder reaction at room temperature (~ 23 °C) was estimated to be 39 min. The presence of the sulfoxide moiety thus accelerated the reaction at room temperature by a factor of \sim 140 relative to 15a (methyl substituent in place of the phenylsulfinyl group).²⁸ This effect is most simply attributed to the electron-withdrawing phenylsulfinyl group acting to induce an inverse-demand IMDA cyclization reaction. Recently, Posner and his group have exploited the use of phenylsulfinyl-substituted dienes in inverse-demand intermolecular Diels-Alder reactions.²⁹

(+)-Sterpurene. The synthetic plan for the preparation of sterpurene (8) involved first coupling the two fragments (-)-22 and $23^{30,31}$ to produce diene propargyl alcohol 6 (Scheme V), which was to be treated with benzenesulfenyl chloride to afford 5. It was anticipated that the latter could be readily transformed into (+)-sterpurene (8) as indicated earlier.

Propargyl alcohol (-)-22 was prepared from 2,2-dimethyl-4pentenal (12a, Scheme III), which was treated with lithium acetylide.³² The racemic propargyl alcohol (\pm) -22 was resolved according to the method developed by Pirkle.³³⁻³⁶ Propargyl alcohol (\pm) -22 and (R)-napthylethyl isocyanate 24a were coupled, and the resulting mixture was separated by flash chromatography to afford in order of elution the desired (3R, 1'R)-carbamate 25a and (3S, 1'R)-carbamate 26a (Scheme VI). The absolute ste-

(31) We are very grateful to Professor E.-I. Negishi for providing experimental details for the preparation of 23.

(32) Midland, M. M. J. Org. Chem. 1975, 40, 2250.

(33) Pirkle, W. H.; Adams, P. E. J. Org. Chem. 1979, 44, 2169 and references therein. (34) Pirkle, W. H.; Hauske, J. R. J. Org. Chem. 1977, 42, 2781.

(35) Overman, L. E.; Bell, K. L.; Ito, F. J. Am. Chem. Soc. 1984, 106, 4192

(-)-22 23 (-)-6 [4+2] PhS(O) Ĥ Ĥ H (-)-33(-)-5(+)-8

^a(a) Pd(PPh₃)₂Cl₂, CuI, Et₂NH, room temperature, 6 h (77%); (b) PhSCl, Et₃N, CH₂Cl₂, -78 °C, 2 h; room temperature, 38 h (70%); (c) MeMgBr, Ni(dpp)Cl₂, THF, reflux, 18 h (62%); (d) Na/NH₃, t-BuOH, -78 °C, 3 h (69%).

reochemical assignments for 25a and 26a are based upon an empirical rule governing elution orders of naphthylethyl carbamates developed by Pirkle.³⁷ Unfortunately, there were technical difficulties using the (R)-isocyanate 24a. The reaction between (\pm) -22 and 24a is not always *complete*, and the small amounts of residual (\pm) -22 and 25a were found not to be easily separable even by HPLC. Also, when 25a was deprotected with trichlorosilane, it was found that the reaction had not always gone to completion. The resulting mixture of (-)-22 and residual 25a could of course also not be easily separated by HPLC.

This problem was circumvented very simply. Alcohol (\pm) -22 was coupled with the enantiomeric S-naphthylethyl isocyanate 24b, and the resulting carbamates were again separated by flash chromatography to afford in order of elution (3S, 1'S)-26b and (3R,1'S)-25b. Because 25b and 26b are enantiomers of 25a and 26a, respectively, the complementary empirical elution order rule described above was used to predict their configurations. The diastereomeric excess of flash chromatographically purified 25b was determined by HPLC to be >99%. The latter was deprotected with trichlorosilane to afford alcohol (-)-22 contaminated by small amounts of starting 25b. This mixture was easily separated (in contrast to (-)-22 and 25a) by flash chromatography to give (-)-22 $([\alpha]_D - 8.1 (c 4.00, CHCl_3))$ in 76% yield. This material is estimated to be >99% enantiomerically pure within experimental error as evidenced by its method of preparation and conversion to (+)-sterpurene (vide infra).

An additional series of experiments were carried out to more firmly establish the absolute configuration of (-)-propargyl alcohol 22. Racemic propargyl alcohol (\pm) -22 was oxidized with the Dess-Martin periodinane reagent (27) to the corresponding ketone 28 in 84% yield.^{38,39} The latter (28) was then reduced with Darvon alcohol-LiAlH₄ complex^{40a,b} to afford primarily the same levorotatory enantiomer of 22 previously obtained from cleavage of carbamate **25b** ($[\alpha]_{\rm D}$ -5.5 (c 4.0, CHCl₃)). The enantiomeric excess of (-)-22 obtained from this reduction was determined to be 58%.^{40c} It is known that the Darvon alcohol-LiAlH₄ complex reduces propargyl ketones to afford primarily (R)-propargyl alcohols.40a,b Thus the carbamate elution order and the stereochemical mode of reduction are taken to independently support the absolute configuration assigned to (-)-22 as shown in Scheme VI.

Scheme VII^a

⁽²⁸⁾ For the accelerating effect of a sulfoxide on a [1,5]-sigmatropic shift, see: Shen, G.-Y.; Tapia, R.; Okamura, W. H. J. Am. Chem. Soc. 1987, 109, 7499

^{(29) (}a) Posner, G. H.; Harrison, W. J. Chem. Soc., Chem. Commun. 1985, 1786. (b) Posner, G. H.; Wettlaufer, D. G. Tetrahedron Lett. 1986, 27, 667. (c) Posner, G. H.; Wettlaufer, D. G. J. Am. Chem. Soc. 1986, 108, 7373. (d) Posner, G. H.; Haces, A.; Harrison, W.; Kinter, C. M. J. Org. Chem. 1987, 52, 4836.

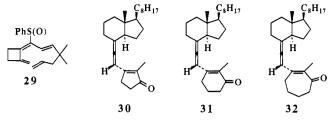
^{(30) (}a) Boardman, L. D.; Bagheri, V.; Sawada, H.; Negishi, E.-I. J. Am. Chem. Soc. 1984, 106, 6105. (b) Negishi, E.-I. Acc. Chem. Res. 1987, 20, 65.

⁽³⁶⁾ Pirkle, W. H.; Boeder, C. W. J. Org. Chem. 1978, 43, 2091.

⁽³⁷⁾ Pirkle, W. H.; Hauske, J. R. J. Org. Chem. 1977, 42, 1839.
(38) Dess, D. B.; Martin, J. C. J. Org. Chem. 1983, 48, 4155.
(39) (a) de Lera, A. R.; Okamura, W. H. Tetrahedron Lett. 1987, 28, 2921.
(b) Norman, T. C.; de Lera, A. R.; Okamura, W. H. Tetrahedron Lett. 1988, 29, 1251.

^{(40) (}a) Brinkmeyer, R. S.; Kapoor, V. M. J. Am. Chem. Soc. 1977, 99, 8339.
(b) Cohen, N.; Lopresti, R. J.; Neukom, C.; Saucy, G. J. Org. Chem. 1980, 45, 582.
(c) Professor P. Wender kindly informed us in advance of the second publication that by the use of carefully controlled conditions, a similar propargyl ketone was reduced with the Darvon alcohol-LiAlH, complex in >98% ee and 97% yield. Wender, P. A.; Ihle, N. C.; Correia, C. R. D. J. Am. Chem. Soc. 1988, 110, 5904.

Chart II



With (-)-22 in hand, its coupling⁴¹⁻⁴⁴ with vinyl iodide 23 using the Sonogashira procedure^{42a} (PdCl₂(PPh₃)₂, CuI, Et₂NH) afforded the desired enyne (-)-6 ($[\alpha]_D$ -13.2 (c 9.10, CHCl₃)) in 77% isolated yield (Scheme VII). Treatment of dienynol (-)-6 with benzenesulfenyl chloride (-78 °C for 2 h and then room temperature for 40 h) afforded the desired tricyclic sulfoxide (-)-5 in 70% yield (as a \sim 60:40 mixture of sulfur diasteromers). It was found that the major, less polar sulfoxide A possessed $[\alpha]_{D}$ -110.4 (c 1.25, CHCl₃) and the minor, more polar sulfoxide B possessed $[\alpha]_D$ -14.0 (c 1.10, CHCl₃). An attempt was made to determine the enantiomeric purity of the sulfoxides by HPLC on a chiral stationary phase column by the method of Pirkle.⁴⁵ A side-by-side comparison was made between optically active and racemic materials (prepared in the same manner as the former) as a control. The major diastereomer could not be resolved into its antipodes. The minor diastereomer was partially resolved, and although only one peak was detected for a sample of optically active (-)-5, a quantitative estimate of its enantiomeric excess could not be made.

The IMDA reaction was examined further (racemic series) by following the course of the cycloaddition reaction by ¹H NMR spectroscopy at various time intervals. Sulfoxide (\pm) -4 was isolated, and it was found by monitoring the ¹H NMR spectrum of a sample maintained at room temperature that it cyclized to afford the desired diene sulfoxide (±)-5 with $\tau_{1/2}^{23^{\circ}C} \sim 12.4$ h. Vinylallene sulfoxide 4, due to the presence of the allylic methyl group at $C_{2'}$, has the potential to undergo a [1,5]-sigmatropic hydrogen shift to afford tetraene 29 (Chart II). However, there was no evidence (e.g., the presence of exocyclic terminal methylene proton signals in the ¹H NMR spectrum) to indicate that the putative 29 had formed, and this was anticipated for a fourmembered ring-fused vinylallene such as 4. The [1,5]-hydrogen shift pathway should be retarded by a ring size effect which we have previously studied.^{3b} Thus, rearrangement of the fivemembered ring vinylallenone 30 requires heating at 140 °C for 24 h, whereas the six-membered ring vinylallenone 31 requires only 20 h at 100 °C to effect complete rearrangement. It has been noted that in the seven-membered ring case 32 the [1,5]-shift is even more rapid (3 h at 100 °C). Thus we anticipated the [1,5]-shift in a system such as 4 would be slow, and, in the event,

Table I. Assignments of the Signals in the ¹H and ¹³C NMR Spectra of Diene 33^a

¹ H NMR signal, δ^b	assignment	¹³ C NMR, δ	assignment
1.01 (s)	$C_{15}-CH_{3\alpha}$	14.4	C12
1.08 (s)	C_{14} - $CH_{3\beta}$	26.3	C ₁₅
1.15 (s)	C13-CH3	26.9	C ₁₃
1.23 (dd, 11.5, 11.5)	H ₉₈	27.1	C₄
1.32 (dd, 13.6, 5.2)	$H_{7\beta}$	29.8	C ₁₄
1.67 (dd, 1.8, 0.8)	C ₁₂ -CH ₃	34.7	C ₅
1.79 (m)	2H5	39.8	С,
1.83 (dd, 13.6, 10.7)	$H_{7\alpha}$	41.8	C ₈
1.90 (dd, 11.5, 6.9)	$H_{9\alpha}$	43.8	C_6 and C_{10}
2.54 (ddd, 14.7, 5.5, 5.5)	$H_{4\alpha}$	45.6	C_6 and C_{10}
2.79 (m)	$H_{4\beta}$	50.0	С,
2.88 (m)	H ₈	120.4)	
5.26 (d, 2.6)	H ₁₁	141.2 >	C_1 , C_2 , and C_3
		146.1	
		130.0	C ₁₁

^aFurther details are presented in the Supplementary Material. ^b Multiplicities and coupling constants (Hz) are given in the parentheses.

experimentation revealed that the IMDA reaction proceeded satisfactorily.

Sulfoxide (-)-5 was transformed into the optically active diene (-)-33, [a]_D-49.2 (c 1.25, CHCl₃), in 62% yield using a variant of the reaction conditions (MeMgBr, Ni(dppp)Cl₂, THF, reflux) described by Takei and Wenkert.²⁷ Diene 33 was then reduced⁴⁶ under Paquette's conditions (Na, t-BuOH, NH₃, THF)^{46c} to afford (+)-sterpurene in 69% yield [(+)-8], $[\alpha]_D$ +66.3 (c 0.83, CHCl₃).^{47,48} The observed optical rotation was identical within experimental error with that of natural sterpurene, $([\alpha]_{\rm D} + 65.3$ (c 0.87, CHCl₃)),⁴⁹ thus demonstrating that the central-axialcentral chiral element transfer process proceeded in a highly enantio- and diastereoselective fashion (presuming that the natural sterpurene⁴⁹ was optically and chemically pure) and also that the absolute stereochemistry of (+)-sterpurene is that which is shown in Scheme VII.

The CD spectrum of (+)-sterpurene exhibited a band at 223 nm ($\theta = -7600$) and a more intense band at 205 nm ($\theta = +19300$) which is in the same position as the UV λ_{max} . This CD spectrum is similar to that seen for other tetrasubstituted olefins.⁵⁰ The positive sign of the π to π^* band at 205 nm agrees with that predicted by both the reversed octant rule developed for chiral olefins by Scott and Wrixon⁵¹ and with the axial bond chirality sign convention for chiral olefins developed by Mazur and later investigators.⁵² This provides further support for the assigned absolute configuration of (+)-sterpurene. Recently, Abell and Leech established that the absolute configuration of 7,12-dihydroxysterpurene (10) is the same as that which we have determined for sterpurene itself.53

NMR Studies of Sterpurene and Diene Precursor 33. In order to rigorously establish that the intramolecular Diels-Alder cyclization had proceeded in the expected manner, we independently

(46) (a) Bauld, N. L. J. Am. Chem. Soc. 1962, 84, 4345, 4347. (b) Mitra, M. N.; Norman, A. W.; Okamura, W. H. J. Org. Chem. 1974, 39, 2391. (c) Paquette, L. A.; Itoh, I.; Lipkowitz, K. B. J. Org. Chem. 1976, 41, 3524. (47) We are grateful to Professors W. Ayer (University of Alberta) and

R. D. Little (University of California, Santa Barbara) for providing us with spectral data for natural sterpurene.

(48) As discussed in greater detail in the Experimental Section, the originally reported (ref 1a) rotation of synthetic (+)-sterpurene ($[\alpha]_D$ +64.9 (c 1.54)) was slightly in error due to the presence of minor impurities.

(49) We are very grateful to Professor W. Ayer for providing us with the

(50) (a) Anderson, N. H.; Costin, C. R.; Shaw, J. R. J. Am. Chem. Soc.
(50) (a) Anderson, N. H.; Costin, C. R.; Shaw, J. R. J. Am. Chem. Soc.
(574, 96, 3692. (b) For a theoretical paper concerning the CD spectra of chiral olefins, see: Drake, A. F.; Mason, S. F. Tetrahedron 1977, 33, 937.
(c) For a recent paper on the CD spectra of chiral olefins with leading the company of the company. A provide the company of the company. references, see: Gedanken, A.; Duraisamy, M.; Huang, J.; Rachon, J.; Walborsky, H. M. J. Am. Chem. Soc. **1988**, 110, 4593. (51) (a) Scott, A. I.; Wrixon, A. D. Tetrahedron **1970**, 26, 3695. (b) Scott,

(52) (a) Yogev, A.; American, D. 7. Permearon 1970, 20, 3095. (b) Scott,
A. I.; Wrixon, A. D. Tetrahedron 1971, 27, 4787.
(52) (a) Yogev, A.; Amar, D.; Mazur, Y. Chem. Commun. 1967, 339. (b)
Hug, W.; Wagniere, G. Tetrahedron 1972, 28, 1241.
(53) (a) Abell, C.; Leech, A. P. Tetrahedron Lett. 1988, 29, 1985. (b) We

thank Dr. Abell for informing us of his results prior to publication.

^{(41) (}a) King, A. O.; Okukado, N.; Negishi, E.-I. J. Chem. Soc., Chem. Commun. 1977, 683. (b) Negishi, E.-I. Acc. Chem. Res. 1982, 15, 340. (c) Brown, H. C.; Molander, G. A. J. Org. Chem. 1981, 46, 645. (d) Commercon, A.; Normant, J. F.; Villieras, J. Tetrahedron 1980, 36, 1215. (e) Miyaura, ; Yamada, K.; Suginome, H.; Suzuki, A. J. Am. Chem. Soc. 1985, 107, 972 (f) Hoshi, M.; Masuda, Y.; Arase, A. Bull. Chem. Soc. Jpn. 1983, 56, 2855. (g) Rossi, R.; Carpita, A.; Quirici, M. G. *Tetrahedron* 1981, 37, 2617. (h)
Stille, J. K.; Simpson, J. H. J. Am. Chem. Soc. 1987, 109, 2138. (i) Stang,
P. J.; Kitamura, T. J. Am. Chem. Soc. 1987, 109, 7561. (42) (a) Sonogashira, K.; Tohda, Y.; Hagihara, N. *Tetrahedron Lett.* 1975, 4467. (b) Dieck, H. A.; Heck, F. R. J. Organomet. Chem. 1975, 93, 259. This

method can also be used for the coupling of vinyl triflates with acetylenes: (c) Method can also be used for the coupling of vinyi trillates with acetylenes: (c) Cacchi, S.; Morera, E.; Ortar, G. Synthesis 1986, 320. (d) Scott, W. J.; Peña, M. R.; Swård, K.; Stoessel, S. J.; Stille, J. K. J. Org. Chem. 1985, 50, 2302. (43) Stephens, R. D.; Castro, C. E. J. Org. Chem. 1963, 28, 3313. (44) For other more recent representative examples, see: (a) Wender, P. C. Start, C. S. Start, Start,

^{.;} Harmata, M.; Jeffrey, D.; Mukai, C.; Suffert, J. Tetrahedron Lett. 1988, 29, 909. (b) Reference 4n. (c) Guillerm, D.; Linstrumelle, G. Tetrahedron Lett. 1985, 26, 3811. (d) Vollhardt, K. P. C.; Winn, L. S. Tetrahedron Lett. 1985, 26, 709. (e) Walker, J. A.; Bitler, S. P.; Wudl, F. J. Org. Chem. 1984, 49, 4733. (f) Nicolaou, K. C.; Zipkin, R. E.; Dolle, R. E.; Harris, B. D. J. Am. Chem. Soc. 1984, 106, 3548.

Table II. Assignments of the Signals in the ¹H and ¹³C NMR Spectra of Sterpurene^a

¹ H NMR signal, δ^b	assignment	¹³ C NMR, δ	assignment	
0.67 (dd, 12.8, 11.1)	Η _{7β}	17.8	C ₁₂	
1.05 (s)	C ₁₅ -CH ₃₇	24.7	C₄	
1.08 (s)	C14-CH36	27.9	C ₅	
1.09 (m)	H ₉₈	29.3	C15	
1.21 (s)	C ₁₃ -CH ₃	29.5	C ₁₃	
1.42 (m)	$H_{4\alpha}$	30.2	C14	
1.44 (m)	H ₅₈	36.9	C ₁₀	
1.51 (m)	C ₁₂ -CH ₃	37.6	C ₈	
1.53 (dd, 12.8, 5.6)	$H_{7\alpha}$	38.0	C_6	
1.66 (ddd, 11.8, 7.1, 1.3)	H _{9a}	39.3	C ₇	
1.92 (ddd, 10.3, 10.3, 10.3)	$H_{5\alpha}^{\alpha}$	44.4	C ₁₁	
2.07 (m)	Нĩ	44.6	C3	
2.09 (m)	H_{11}	48.6	C,	
2.13 (ddd, 16.7, 1.3, 1.3)	$H_{11'}$	127.7	C ₂	
2.36 (m)	$H_{4\beta}$	137.0	C ₁	
~2.6 (m)	H		•	
4 Eurther details are presented in the Supplementary Material				

^a Further details are presented in the Supplementary Material. ^b Multiplicities and coupling constants (Hz) are given in the parentheses.

determined the structure of diene 33 and sterpurene by the use of a variety of NMR techniques.^{54,55} The complete assignment of the ¹H and ¹³C NMR spectra for sterpurene would also be valuable for biosynthetic studies on this natural product. The strategy employed in these studies was to first assign all signals in the ¹H NMR spectrum and then use these assignments along with ¹H-¹³C correlation experiments to assign the peaks in the ¹³C spectrum.

The ¹H NMR spectrum of diene 33 was assigned on the basis of five pices of evidence: (a) coupling constants from the 500 MHz spectrum; (b) connectivity patterns from 500 MHz ¹H-¹H (CO-SY) 2D NMR experiments;^{54,55} (c) 300 MHz NOE experiments; (d) 300 MHz decoupling experiments; and (e) calculated vicinal coupling constants determined from the MMX optimized structure of 33.56 Once all of the proton signals had been assigned, the carbon signals (with the exception of the quaternary carbon signals) were readily assigned by a 2D ¹H-¹³C NMR experiment.⁵⁷ The ¹H and ¹³C NMR assignments are summarized in Table I, and a detailed discussion of the assignments is presented in the Supplementary Material.

The same kinds of information were used to assign the ¹H NMR spectrum of sterpurene (8) as for the precursor diene 33. An exception was that it was necessary to utilize the $^{1}H^{-13}C$ 2D NMR spectrum in order to unambiguously assign some of the proton signals. The ¹H NMR spectrum of sterpurene had previously been partially assigned by Ayer and Saeedi-Ghomi,13 although in the present study two signals were reassigned.

With the proton spectrum completely assigned, the methyl, methylene, and methine signals in the ¹³C NMR spectrum of sterpurene were readily assigned by a 2D ¹H-¹³C NMR experiment. In order to assign the four quaternary carbons, a long range 2D ¹H-¹³C correlation experiment was performed.⁵⁸ To verify the assignments, a selective heteronuclear NOE experiment was also performed. The ¹H and ¹³C assignments are presented in Table II, and a detailed discussion of the spectra is given in the Supplementary Material.

Summary. It has been demonstrated that the intramolecular vinylallene Diels-Alder reaction leading to a hydrindane system proceeds in a highly enantio- and diastereoselective manner. The introduction of gem-dimethyl groups on the tether linking the vinylallene and olefin has only a modest accelerating effect.

Table III. GC and GC/MS Analysis of Contaminants in Sterpurene

relative %		ive %		
peak	а	Ь	m/z	
1	1.6	1.9	190 (a desmethyl compound)	
2	2.1	2.2	190 (a desmethyl compound)	
3°	3.2	3.4	204 (isomer of sterpurene)	
4 ^c	87.3	85.8	204 (sterpurene)	
5	2.0	2.5	218	
6	4.0	4.2	218	
ACC and	:	D 5000 A	a share share the state of the	

^aGC conditions: HP 5880A gas chromatograph, methyl silicone 10 m capillary column, injector temperature 200 °C, oven temperature 60-250 °C (6 °C/min rate of increase). ^bGC column: HP 5790A gas chromatograph (linked to a VG-ZAB mass spectrometer), DB5 capillary column, injector temperature 180 °C, oven temperature 40-250 °C (6 °C/min rate of increase). °In addition, a seventh peak was seen between peaks 3 and 4 (relative area: <1%) which possessed an m/z of 204 (isomer of sterpurene).

However, the sulfoxide moiety exerts a pronounced acceleration on the vinylallene IMDA reaction. This reaction has been employed as the key step in a highly stereoselective central-axialcentral chiral element transfer process, which provided as means to a concise, enantioselective total synthesis of the novel sesquiterpene (+)-sterpurene. In this manner, the absolute configuration of this natural product has been determined. This new synthetic approach should be applicable to the enantioselective preparation of a wide variety of hydrindane systems.

Experimental Section⁵⁹

Preparation of Benzenesulfenyl Chloride. Distillation Method. A solution of sulfuryl chloride in CH₂Cl₂ (19.8 mL, 1.0 M, 19.8 mmol) was added to Ph₂S₂ (4.10 g, 18.9 mmol) in a 50 mL flask at 0 °C under N₂. The cooling bath was removed, and the mixture was stirred at ambient temperature for 4 h. The solvent was then removed by rotary evaporation, and the residue was distilled under reduced pressure to afford 1.09 g (20%) of pure PhSCl as a clear, dark red liquid (bp 33 °C (0.24 mm)).

In Situ Method. A solution of chlorine in CCl₄ (1.15 mL, 0.96 M, 1.10 mmol) was added to diphenyl disulfide (240 mg, 1.10 mmol) in a 10-mL flask under N₂ at 0 °C. The resulting mixture was stirred for 10 min and then warmed to room temperature to give an orange-red solution of PhSCl in CCl₄ (3.65 mL, 1.66 M, 2.20 mmol).

1-(2'-Methylcyclobut-1'-en-1'-yl)-1-(phenylsulfinyl)-4,4-dimethyl-1,2,6-heptatriene (4). A solution of PhSCl (0.45 mL, 1.44 M in CCl₄, 0.65 mmol; prepared via the in situ method) was added to a mixture of racemic propargyl alcohol (±)-6 (102 mg, 0.50 mmol), triethylamine (0.18 mL, 131 mg, 1.30 mmol, distilled from CaH₂) and dichloromethane (10 mL, distilled from CaH₂) in a 50-mL flask at -78 °C under N₂. The reaction mixture was stirred for 2 h, and then the cooling bath was removed. After ~ 1 h, the reaction mixture was quenched with water $(\sim 2 \text{ mL})$ and added to a mixture of CH₂Cl₂ and saturated aqueous $NaHCO_3$ in a separatory funnel. The layers were separated, and the organic layer was dried (MgSO₄) and filtered. The solvent was removed to give the crude product, which was purified by flash chromatography (15% EtOAc/hexanes, 2.5×15 cm silica gel) to afford 70 mg (45%) of vinylallene sulfoxide 4. A sample of vinylallene 4 was allowed to cyclize at room temperature in $\sim 0.5 \text{ mL CDCl}_3$ in an NMR tube. The reaction rate was monitored by the change in the ratio of the peak at 5.60 (H₃ of one isomer of vinylallene 4) and the peak at 5.18 (H_{11} for one diastereomer of the tricyclic sulfoxide 5). The half-life measured in this manner was $\tau_{1/2}^{23^{\circ}C} \sim 740 \text{ min } (\sim 12 \text{ h}).$

(-)-(6S,8S)- and (±)-(6R*,8R*)-2-(Phenylsulfinyl)-6,10,10-trimethylcyclo[6.3.0.0^{3,6}]undeca-1(11),2-diene (5). Racemic propargyl alcohol 6 (102 mg, 0.50 mmol) was dissolved in CH₂Cl₂ (10 mL, distilled from CaH₂) under N₂ and cooled to -78 °C. Triethylamine (0.16 mL, 120 mg, 1.2 mmol, distilled from KOH) was added to the mixture followed by PhSCl (0.6 mmol, 87 mg, freshly distilled). The reaction mixture was stirred at -78 °C for 2 h and at room temperature for 40 h. Water (~2 mL) was added to quench the reaction, and then the mixture was diluted with CH_2Cl_2 . The organic phase was separated, extracted with saturated aqueous NaHCO3 (1×), dried (MgSO4), filtered, and concentrated to give an orange oil. Flash chromatographic purification (15% EtOAc/hexanes, 3.0 × 18 cm silica gel) gave 119 mg (76%) of 5 (diastereomer A, major, less polar and diastereomer B, minor, more polar) as a diastereomeric mixture. A portion of this mixture was

⁽⁵⁴⁾ For a discussion of 2D NMR techniques, see: Derome, A. E. Modern NMR Techniques for Chemistry Research: Pergamon: New York, 1987. (55) Piantini, U.; Sørensen, O. W.; Ernst, R. R. J. Am. Chem. Soc. 1982. 104. 6800.

⁽⁵⁶⁾ These calculations were performed using the MMX program developed by Professors M. Mark Midland, Joseph J. Gajewski, and Kosta Steliou (available from Serena Software, Bloomington, IN). We thank Dr. Jose Antonio Palenzuela of this laboratory for valuable assistance with these calculations

⁽⁵⁷⁾ Bax, A. J. Magn. Reson. 1983, 53, 517.
(58) Wimperis, S.; Freeman, R. J. Magn. Reson. 1984, 58, 348.

⁽⁵⁹⁾ General experimental details are given in the Supplementary Material.

Vinylallene Diels-Alder, Sterpurene

separated by HPLC (Rainin Dynamax 1.0 \times 25 cm, 5 μ m silica gel column, 15% EtOAc/hexanes) to give, in the following order of elution, diastereomer A as a white crystalline solid (mp 97–98 °C) and diastereomer B as a clear liquid. Integration of the peaks assigned to H₁₁ in the NMR of the crude reaction mixture gave an A:B ratio of 61:39. Integration of the HPLC R1 trace gave an A:B ratio of 62:38.

A freshly prepared CCl₄ solution of benzenesulfenyl chloride (0.40 mL, 1.66 M, 0.66 mmol; prepared by the in situ method) was added to a stirred mixture of (3*R*)-dienynol (-)-6 (113 mg, 0.55 mmol) and triethylamine (0.19 mL, 140 mg, 1.39 mmol, distilled from CaH₂) in CH₂Cl₂ (11.6 mL, distilled from CaH₂) under N₂ at -78 °C. After 2 h, the cooling bath was removed, and the reaction mixture was stirred for 38 h at room temperature. The reaction mixture was then worked up, and the product was purified by chromatography in the same manner described above to give 120 mg (70%) of (6S,8S)-sulfoxide 5 (as a ~60:40 mixture). The major, less polar sulfoxide (isomer A) was found to possess [α]_D = -110.4 (c = 1.25, CHCl₃). The minor, more polar sulfoxide (isomer B) was found to possess [α]_D = -14.0 (c = 1.1, CHCl₃). (±)- and (-)-1-(2'-Methylcyclobut-1'-en-1'-yl)-4,4-dimethyl-6-hep-

ten-1-yn-3-ol (6). Cyclobutenyl iodide 23 (100 mg, 0.52 mmol) and racemic propargyl alcohol (\pm)-22 (71 mg, 0.52 mmol) in a 25-mL flask under N₂ were dissolved in diethylamine (3 mL, distilled from BaO). To this mixture were added Pd(PPh₃)₂Cl₂ (36 mg, 0.052 mmol) and CuI (19 mg, 0.10 mmol). The flask was covered with aluminum foil and the reaction mixture was stirred for 6 h at room temperature. The Et₂NH was removed by rotary evaporation, and the residue was diluted with H₂O (~20 mL). The mixture was extracted with Et₂O (3×25 mL), and then the combined organic layers were dried (MgSO₄), filtered, and concentrated to give an orange residue. Flash chromatographic purification (10% EtOAc/hexanes, 2.5 × 15 cm silica gel) gave 94 mg (89%) of racemic alcohol (\pm)-6.

Optically pure (-)-(3*R*)-propargyl alcohol **22** (400 mg, 2.89 mmol) and cyclobutenyl iodide **23** (674 mg, 3.47 mmol) were coupled in the same manner described above [101 mg (0.145 mmol) Pd(PPh₃)₂Cl₂, 55 mg (0.289 mmol) CuI, 17.3 mL Et₂NH] to afford 453 mg (77%) of (3*R*)-dienynol (-)-**6** [[α]_D -13.2 (*c* 9.1, CHCl₃)].

The benzoate ester of (\pm) -6 was also prepared. To a solution of dienynol (\pm) -6 (258 mg, 1.26 mmol) in pyridine (4.5 mL, distilled from KOH) under N₂ at room temperature was added *N*,*N*-(dimethylamino)pyridine (DMAP, 12 mg) followed by benzoyl chloride (0.154 mL, 187 mg, 1.33 mmol). After 2 h, ether (50 mL) was added, and the mixture was washed with saturated aqueous NaHCO₃ (1 × 20 mL) and brine (1 × 20 mL), dried (MgSO₄), filtered, and concentrated to give the crude product. Flash chromatography (95:5:0.5, hexanes/EtOAc/pyridine; 2.5 × 15 cm silica gel) afforded 208 mg (53%) of the desired racemic benzoate of (\pm) -6 as a clear, viscous oil.

(±)- and (+)-1-Sterpurene, (3R*,6R*,8R*)- and (3S,6S,8S)-2,6,10,10-Tetramethyltricyclo[6.3.0.0^{3,6}]undec-1-ene (8). A solution of sodium in liquid ammonia was prepared by introducing ~ 25 mg of sodium to ~ 25 mL of liquid ammonia at -78 °C in a 50-mL, threenecked flask equipped with a N2 inlet and a dry ice condenser. To the resulting dark blue solution was then added a solution of (\pm) -diene 33 (12.5 mg, 0.060 mmol) and t-BuOH (0.020 mL, distilled from CaH₂) in THF (0.5 mL distilled from sodium/benzophenone ketyl), followed by 0.5 mL rinsing with THF. The reaction mixture was stirred for 3 h at -78 °C to -33 °C, quenched carefully with aqueous NH₄Cl (~ 2 mL), then warmed to room temperature, and stirred for ~ 3 h to allow the ammonia to evaporate. The reaction mixture was diluted with saturated aqueous NH₄Cl (20 mL) and then extracted with ether (3 \times 25 mL). The combined ether extracts were washed with brine $(1 \times 20 \text{ mL})$, dried (MgSO₄), and carefully concentrated (due to the volatile nature of sterpurene) to give the crude reaction product. Flash chromatographic purification (100% hexanes, 1.0×21 cm silica gel) afforded 7.0 mg (56%) of (±)-1-sterpurene (8).

The procedure described above was used to transform (-)-diene 33 (26 mg, 0.128 mmol) to (+)-1-sterpurene (with the exception that the temperature during the entire reaction was maintained at -78 °C) by using the same proportions of solvent and reagents. Flash chromatographic purification (100% hexanes, 1.5 × 20 cm silica gel) gave 18 mg (69%) of (+)-1-sterpurene, $[\alpha]_D$ +64.9 (c 1.54, CHCl₃); lit.⁴⁹ $[\alpha]_D$ +65.3 (c 0.87, CHCl₃).

A GC/MS experiment⁶⁰ later demonstrated that this sample of (+)-sterpurene was accompanied by five other minor compounds (Table 111), each of which was present in from ~1.6 to 4.2% (average of 2.7% each). Reverse phase HPLC purification (Whatman M-9 ODS-2 Partisil 10 × 50 cm column, 100% acetonitrile) afforded sterpurene of greater than 97% purity (by ¹H NMR and capillary GC analysis). This material

1-(Cyclopent-1'-en-1'-yl)-4,4-dimethyl-6-hepten-1-yn-3-ol (13a). Enyne 11 (2.03 g, 22 mmol)¹⁶ was dissolved in ether (29 mL, distilled from Na/benzophenone ketyl) in a 100-mL flask under N₂. This mixture was cooled to 0 °C, and *n*-BuLi (13.2 mL, 1.52 M in hexanes, 20 mmol) was added dropwise via syringe to give a clear yellow solution of the acetylide anion. After 30 min, 2,2-dimethyl-4-pentenal (12a, 2.87 mL, 2.47 g, 22 mmol)¹⁷ was added via syringe to the reaction mixture. After an additional 5 min, the cooling bath was removed, and the reaction was stirred at room temperature for 2 h. After water (~4 mL) was added to quench the reaction, K₂CO₃ was added to the mixture until a paste formed. The reaction mixture was diluted with additional ether, then dried (MgSO₄), and filtered. The solvent was removed, and the crude propargyl alcohol was distilled (Kugelrohr; bp 90–92 °C, 0.1 mm) to afford 3.91 g (96%) of **13a** as a clear, viscous oil.

was found to possess an optical rotation of $[\alpha]_D$ +66.3 (c, 0.83, CHCl₃).

The optical rotation of HPLC purified sterpurene was measured four

1-(Cyclopent-1'-en-1'-yl)-6-hepten-1-yn-3-ol (13b). Enyne 11 (0.76 g, 8.2 mmol) was dissolved in ether (10 mL, distilled from Na/benzo-phenone ketyl) in a 50-mL flask under N₂. This mixture was cooled to 0 °C and *n*-BuLi (5.4 mL, 1.45 M in hexanes, 7.8 mmol) was added dropwise via syringe to give a clear yellow soliution of the acetylide anion. After 30 min, 4-pentenal²¹ (1.04 g, 12.3 mmol) was added via cannula to the reaction mixture. After an additional 5 min, the cooling bath was removed, and the reaction was stirred at room temperature for 2 h. After water (~2 mL) was added to quench the reaction mixture was diluted with additional ether, then dried (MgSO₄), and filtered. The solvent was removed, and the crude propargyl alcohol was purified by flash chromatography (10% EtOAc/hexanes, 5.0×15 cm silica gel) to afford 0.82 g (60%) of 13b as a clear oil.

1-(Cyclopent-1'-en-1'-yl)-3-(benzoyloxy)-4,4-dimethyl-6-hepten-1-yne (14a). Propargyl alcohol 13a (0.82 g, 4.0 mmol) was dissolved in pyridine (14 mL, distilled from KOH) in a 50-mL flask under N₂. To this solution was then added *N*,*N*-(dimethylamino)pyridine (DMAP, 38 mg, 0.14 mmol) followed by benzoyl chloride (0.49 mL, 0.59 g, 4.2 mmol). After 3 h at room temperature, the reaction mixture was taken up in ether, and the other solution was washed with saturated aqueous NaH- CO_3 (1×) and brine (1×), dried (MgSO₄), and filtered. The solvent was removed to give the crude reaction product which was purified by flash chromatography (5% EtOAc/hexanes, 4.0 × 15 cm silica gel) to afford 1.1 g (92%) of benzoate **14a** as a clear viscous oil.

1-(Cyclopent-1'-en-1'-yl)-3-(benzoyloxy)-6-hepten-1-yne (14b). Propargyl alcohol 13b (0.31 g, 1.76 mmol) was dissolved in pyridine (6.2 mL, distilled from KOH) in a 25-mL flask under N₂. To this solution was then added N,N-(dimethylamino)pyridine (DMAP, 17 mg) followed by benzoyl chloride (0.21 mL, 0.26 g, 1.85 mmol). After 3 h at room temperature, the reaction mixture was taken up in ether, and the ether solution was washed with saturated aqueous NaHCO₃ (1×), water (1×), saturated aqueous CuSO₄ (4×), and brine (1×), dried (MgSO₄), and filtered. The solvent was removed to give the crude reaction product which was purified by flash chromatography (5% EtOAc/hexanes, 3.0 × 15 cm silica gel) to afford 0.39 g (80%) of benzoate 14b as a clear oil.

1-(Cyclopent-1'-en-1'-yl)-1,4,4-trimethyl-1,2,6-heptatriene (15a). Tetrahydrofuran (28 mL, distilled from Na/benzophenone ketyl) was added to a mixture of LiBr (0.57 g, 6.6 mmol, dried under vacuum at \sim 50 °C for several hours) and purified Cu1 (1.26 g, 6.6 mmol) in a 100 mL flask under N_2 at room temperature. The resulting mixture was stirred until a homogeneous yellow solution was obtained. This solution was cooled to 0 °C, and CH₃MgBr (2.73 M in ether, 2.39 mL, 6.5 mmol) was introduced via syringe. After 15 min, a solution of benzoate 14a (0.34 g, 1.1 mmol) in THF (3 mL plus 2 mL rinsing) was added to the well-stirred greenish copper reagent suspension via cannula, and the reaction mixture was then allowed to warm to room temperature. After 3 h, an ~ 2 mL aliquot removed from the reaction mixture was added to $\sim 2 \text{ mL}$ saturated aqueous NH₄Cl, and the latter aliquot was worked up in the manner described below. The crude ¹H NMR of the aliquot indicated the presence of a mixture of the desired methylated vinylallene 14a and reduced vinylallene 16 in a ratio of 60:40. This ratio was determined by integration (cut and weight method) of the peak at δ 5.18 assigned to H_3 of methylated vinylallene 14a and the peak at δ 6.10 assigned to H₁ of reduced vinyallene 16. After \sim 7 h, the reaction was quenched with $\sim 5 \text{ mL}$ saturated aqueous NH₄Cl, and the mixture was taken up in ether (\sim 150 mL). The resulting mixture was washed with saturated aqueous NaHCO₃ (1×) and brine (1×), dried (MgSO₄), and filtered. Removal of the solvent afforded the crude reaction product. The ¹H NMR of the crude product indicated a 76:24 mixture of the desired methylated vinylallene 15a and reduced vinylallene 16. After preliminary flash chromatographic purification (100% hexanes, 2.0×17 cm silica

⁽⁶⁰⁾ We thank Professor Thomas H. Morton for suggesting this experiment.

gel) the hydrocarbon mixture was separated by HPLC (100% hexanes, Whatman M10, 2.0×50 cm silica gel column, 7 mL/min, four recycles) to afford in the following order of elution: 19 mg (9%) of the cyclized hydrocarbon **18a**, 110 mg (50%) of the methylated vinylallene **15a**, and 27 mg (14%) of the reduced vinylallene.

1-(Cyclopent-1'-en-1'-yl)-1-methyl-1,2,6-heptatriene (15b). A solution of CH₃MgBr (2.70 mL, 3.00 M in ether, 7.9 mmol) was added to a well-stirred mixture of dry LiBr (697 mg, 8.0 mmol) and purified Cul (1.53 g, 8.0 mmol) in 34 mL of THF (distilled from Na/benzophenone ketyl) at 0 °C under N₂. The reaction mixture was stirred for 15 min at 0 °C, the propargylic benzoate 14b (353 mg, 1.26 mmol) in 5 mL of THF was added dropwise, and the reaction mixture was then stirred for 7 h at room temperature. The reaction was quenched with saturated aqueous NH₄Cl (~5 mL), and the mixture was taken up in ether. The organic layer was subsequently washed with saturated aqueous NaHCO₃ (1×) and brine (1×), dried (MgSO₄), and filtered. Concentration followed by flash chromatography (100% hexanes, 2.0 × 18 cm silica gel, ~5 mL fractions) afforded in the following order of elution: 110 mg (50%) of the desired vinylallene 15b and 23 mg (10%) of the methyl-substituted enyne 17.

(7*R**,9*S**)-2,5,5-Trimethyltricyclo[7.3.0.0^{3,7}]dodeca-1,3-diene (18a). Method A. Vinylallene 15a (44 mg, 0.22 mmol) was dissolved in benzene (4.3 mL, distilled from Na/benzophenone ketyl) in a 25-mL flask equipped with West condenser under N_2 . This solution was refluxed for 4 h and then cooled to room temperature. The solvent was removed to afford 42 mg (95%) of the desired tricyclic product 18a. For spectral purposes, a small sample of hydrocarbon 18a was purified by HPLC (100% hexanes, Whatman M10, 2.0×50 cm silica gel column, 7 mL/min, four recycles). The half-life for the Diels-Alder reaction was determined in the following manner. A sample of vinylallene 15a (~ 8 mg) was dissolved in benzene- d_6 (~0.5 mL), placed in an NMR tube under N₂, and then heated in an oil bath at 78 °C. The tube was removed from the bath at several intervals, and the spectrum of the mixture was recorded. The peak at δ 5.59 assigned to H_{2'} of the vinylallene 15a and the peak at δ 5.30 assigned to H₄ of the tricycle 18a were integrated by the cut and weight method, and the ratio of these two peaks was used to determine the half-life for this reaction ($\tau_{1/2}^{78^{\circ}C} \sim 33$ min). A sample of 15a (\sim 5 mg) was also dissolved in CDCl₃ (\sim 0.5 mL) and allowed to stand at room temperature. The NMR spectrum of the resulting mixture was then measured at several intervals, and the half-life at room temperature was determined in the same manner as described above $(\tau_{1/2}^{23^{\circ}C} \sim 91 \text{ h}).$

Method B. To a solution of sulfoxide 20 (110 mg, 0.35 mmol, diastereomeric mixture) and Ni(dppp)Cl₂ ([1,3-bis(diphenylphosphino)propane]nickel(II) chloride; 24 mg, 0.035 mmol) in THF (9.2 mL, distilled from Na/benzophenone) under N₂ at room temperature was added CH₃MgBr (0.96 mL, 2.73 M in ether, 2.6 mmol). The resulting mixture was then refluxed for 19 h, cooled to room temperature, and quenched with saturated aqueous NH₄Cl (\sim 2 mL). The reaction mixture was taken up in ether and the ether extract was washed with saturated aqueous NaHCO₃ (1×) and brine (1×), dried (MgSO₄), filtered, and concentrated. The crude reaction product was absorbed on Na₂SO₄, the solvent was removed, and the mixture was separated by flash chromatography (100% hexanes, 2.0 × 19 cm silica gel) to afford 40 mg (57%) of the hydrocarbon 18a, identical by ¹H NMR with the material produced from the thermolysis of vinylallene hydrocarbon 15a.

 $(7R^*,9R^*)$ -2-Methyltricyclo $[7.3.0.0^{3.7}]$ dodeca-1,3-diene (18b). A solution of vinylallene 15b (51 mg, 0.30 mmol) in 5 mL of isooctane (distilled from LiAlH₄) was heated at reflux temperature (100 °C) for 3 h. The reaction was monitored by TLC (100% hexanes). The reaction mixture was then cooled to room temperature, the solvent was removed, and the residue purified on the chromatotron (1 mm silica gel, 100% hexanes) to afford 48 mg (94%) of the desired Diels-Alder product 18b. By a method similar to that described in the preceding section for the 1MDA reaction of 15a to 18a, the half-life for the conversion of 15b to 18b in C₆D₆ was determined to be $\tau_{1/2}^{78^{\circ}C} \approx 87 \min (and \tau_{1/2}^{23^{\circ}C} \sim 250$ h in CDCl₃ in a separate experiment).

 $(7R^*,9S^*)$ -2-(Phenylsulfinyl)-5,5-dimethyltricyclo[7.3.0.0^{3,7}]dodeca-1,3-diene (20). A solution of PhSCl (0.71 mL, 1.68 M in CCl₄, 1.2 mmol; prepared via the in situ method) was added to a solution of propargyl alcohol 13a (204 mg, 1.0 mmol), triethylamine (0.33 mL, 242 mg, 2.4 mmol, distilled from CaH₂), and CH₂Cl₂ (20 mL, distilled from CaH₂) at -78 °C under N₂. The reaction mixture was stirred for 2 h at -78 °C and then for 5 h at room temperature. After water (~2 mL) was added to quench the reaction, the reaction mixture was taken up in additional CH₂Cl₂ (40 mL), and then the CH₂Cl₂ extract was washed with saturated aqueous NaHCO₃ (1 × 25 mL), dried (MgSO₄), and filtered. The solvent was removed to give the crude sulfoxide as an orange oil. Flash chromatography (15% EtOAc/hexanes, 2.5 × 16 cm silica gel) afforded 266 mg (85%) of sulfoxide 20 as a mixture of two djastereomers. Integration of the peaks assigned to H_4 in the ¹H NMR of the crude material gave a ratio of the minor, less polar isomer A to the major, more polar isomer B of 1.0:12.7. For analytical purposes, these isomers were separated by HPLC (Whatman M10 2.0 × 50 cm silica gel column, 15% EtOAc/hexanes, 9.5 mL/min) to afford pure isomer B as a white solid, mp 92–93 °C. The minor, less polar isomer A under these conditions was not separated from an aromatic impurity.

In a separate experiment, an identical amount of propargyl alcohol 13a was treated in the same manner described above with the exception that the reaction was worked up after $\sim 1/2$ h at room temperature. The crude NMR showed a mixture of vinylallene 19 and the two diastereomers of 20. The rate of the Diels-Alder reaction at room temperature was then followed by ¹H NMR. The signals assignable to the allene sulfoxide intermediate were as follows: δ (CDCl₃) 4.9-5.1 (2 H, C₇-CH₂, m), 5.59 (1 H, H₃, narrow m), 5.6-5.8 (1 H, H₆, m), 6.17 (1 H, H₂, narrow m). The peak at δ 6.17 assigned to H₂ of the vinylallene 19 and the peaks at δ 5.35 and 5.89 assigned to H₄ of the two cyclized sulfoxide diastereomers (20) were integrated by the cut and weight method to determine the fraction of starting material remaining at several different time points. It was found that vinylallene sulfoxide 19 cyclized with a $\tau_{1/2}^{12^{12}}$ \sim 39 min.

(±)-4,4-Dimethyl-6-hepten-1-yn-3-ol (22). A 50-mL graduated cylinder (fitted with a septum and a nitrogen inlet) was filled with 40 mL of THF under N_2 and cooled to -78 °C. Acetylene was passed through this solution until the total volume increased by \sim 3.5 mL (\sim 85 mmol). The acetylene solution was added via cannula to a 500-mL flask containing 50 mL of THF at -78 °C. After the transfer was complete, the graduated cylinder was thoroughly flushed with N_2 (~30 min) to remove any acetylene gas. n-Butyllithium (17.9 mL, 50 mmol, 2.80 M in hexanes) was added to a 100-mL flask containing 20 mL of THF at -78 °C. The resulting solution was then added dropwise slowly via the cannula to the flask containing the acetylene/THF solution. After the addition was complete, the solution of lithium acetylide was stirred for ~ 15 min, and then 2,2-dimethyl-4-pentenal (12a, 5.87 mL, 5.05 g, 45 mmol) was added neat via syringe. The reaction mixture was stirred for 30 min at -78 °C and 14 h at room temperature, quenched with H_2O (~5 mL), treated with K₂CO₃ until a paste formed, dried (MgSO₄), and concentrated to give the crude reaction product. Distillation (Kugelrohr, 100-105 °C, ~40 mm) afforded 6.04 g (97%) of propargyl alcohol $(\pm)-22.$

(-)-(3R)-4,4-Dimethyl-6-hepten-1-yn-3-ol (22). To (3R,1'S)naphthylethyl carbamate 25b (1.3 g, 3.9 mmol, prepared from (S)-(+)-1-(1-naphthyl)ethyl isocyanate 24b and racemic propargyl alcohol (±)-22 in benzene (37.5 mL, distilled from sodium/benzophenone ketyl) under N2 in a 100-mL flask was added triethylamine (0.64 mL, 0.46 g, 4.6 mmol). A mixture of trichlorosilane (0.49 mL, 0.62 g, 4.6 mmol) in benzene (9.4 mL) was added dropwise (slowly) via a 20 gauge cannula to the carbamate mixture. The resulting mixture was stirred at room temperature for 48 h and then poured slowly into 100 mL of vigorously stirred saturated aqueous NH_4CI . The layers were separated, the aqueous layer was extracted with ether (4 \times 50 mL), and the combined organic layers were dried (MgSO₄), filtered, and concentrated to give the crude reaction product. Flash chromatography (10% EtOAc/hexanes, 5 × 15 cm silica gel) afforded 0.40 g of alcohol (-)-22 (76% yield; $[\alpha]_D$ -8.1 (c, 4.0, CHCl₃)). When the (3R, 1'R)-naphthylethyl carbamate 25a (prepared from (R)-(-)-1-(1-naphthyl)ethyl isocyanate and racemic propargyl alcohol (\pm) -22) was treated with trichlorosilane using the same conditions as described above, the optically active alcohol (-)-22 could not be separated chromatographically from a small amount of remaining unreacted (3R,1'R)-carbamate 25a.

1-Iodo-2-methylcyclobutene (23).^{30a,31} To a cooled (-78 °C) solution of 4-bromo-1-butyne⁶¹ (2.00 g, 15.0 mmol) in pentane (30 mL, distilled from LiAlH₄) under N₂ was added *n*-BuLi (9.6 mL, 15.0 mmol, 1.56 M in hexanes) dropwise. After 30 min at -78 °C, a solution of dichlorobis(n^5 -cyclopentadienyl)zirconium (zirconocene dichloride, 4.38 g, 15.0 mmol) and trimethylaluminum (2.96 mL, neat, 2.16 g, 30 mmol) in CH₂Cl₂ (30 mL, distilled from CaH₂) was added via cannula, and then the reaction mixture was brought to room temperature. After 3 h, the reaction was recooled to -78 °C, and a solution of iodine (5.71 g, 22.5 mmol) in ether (35 mL, distilled from Na/benzophenone ketyl) was added. The reaction mixture was warmed to 0 °C for ~15 min and then poured into a well-stirred mixture of ice and 5% aqueous HCl. The layers were separated, the aqueous phase was extracted with ether (3×), and the combined organic layers were washed with saturated aqueous NaH-CO₃ (3×), saturated aqueous Na₂S₂O₃ (1×), and brine (1×), then dried

^{(61) (}a) Daniels, S. B.; Cooney, E.; Sofia, M. J.; Chakravarty, P. K.; Katzenellenbogen, J. A. J. Biol. Chem. 1983, 258, 15046. (b) For an alternative method for the preparation of 4-bromo-1-butyne, see: Eglinton, G.; Whiting, M. C. J. Chem. Soc. 1950, 3650.

(MgSO₄), and concentrated. Kugelrohr distillation (bp 90 °C, ~25 mm) of the residue gave 1.68 g (58%) of vinyl iodide **23** as a clear, pale yellow liquid (~90% pure by ¹H NMR).

(3R,1'S)-4,4-Dimethyl-6-hepten-1-yn-3-yl N-[1'-(1-Naphthyl)ethyl]carbamate (25b). Racemic propargyl alcohol (±)-22 (1.16 g, 8.40 mmol), (S)-(+)-1-(naphthyl)ethyl isocyanate 24b (1.74 g, 8.83 mmol), N,N-dimethylethanolamine (3 drops, distilled from NaOH), and benzene (18.7 mL, distilled from sodium/benzophenone ketyl) were placed in a 50-mL flask equipped with a West condenser, and the resulting mixture was then refluxed under N2 for 48 h. The reaction mixture was cooled to room temperature, the solvent was removed, and the residue was purified by flash chromatography (10% EtOAc/hexanes, 8.0×23 cm silica gel) to afford the expected diastereomers in the following order of elution: (3S, 1'S)-isomer **26b** followed by the desired (3R, 1'S)-isomer **25b** (1.14 g, 40%). For analytical purposes, a mixture of the diastereomers was separated by HPLC (Rainin Dynamax 2.24 \times 25 cm, 5 μ m silica gel column, 10% EtOAc/hexanes, 9 mL/min flow rate) to afford (3S, 1'S)-isomer 26b (retention time = 26 min) and (3R, 1'S)-isomer 25b (retention time = 38 min). A sample of the (3R, 1'S)-isomer 25b obtained by flash column purification was analyzed by HPLC: integration (cut and weigh method) of the R1 trace indicated a ratio of 25b/26b of 119:1 (de > 99%)

 $(6R^*,8R^*)$ - and (6S,8S)-2,6,10,10-Tetramethyltricyclo $[6.3.0.0^{3.6}]$ undeca-1(11),2-diene (33). To a solution of sulfoxide (\pm)-5 (diastereomeric mixture, 56 mg, 0.18 mmol) in THF (4.9 mL, distilled from sodium/benzophenone ketyl) under N₂ was introduced [1,3-bis(diphenylphosphino)propane]nickel(11) dichloride (Ni(dppp)Cl₂, 12 mg, 0.018 mmol) followed by methylmagnesium bromide (2.73 M in ether, 0.49 mL, 1.35 mmol). The reaction mixture was refluxed for 14.5 h, cooled to room temperature, and quenched with saturated aqueous NH₄Cl (\sim 2 mL). Ether was added, and then the organic extract was washed with brine, dried (MgSO₄), filtered, and concentrated. Flash chromatographic purification (hexanes, 1.5 × 20 cm silica gel) gave 24 mg (66%) of pure (\pm)-33.

Optically active sulfoxide (-)-5 (distereomeric mixture; 74 mg, 0.24 mmol) was treated in the same manner described above [16 mg (0.024 mmol) Ni(dppp)Cl₂, 0.65 mL (1.78 mmol) MeMgBr (2.73 M in ether), 6.4 mL THF] to afford 30 mg (62%) of pure (6S,8S)-diene (-)-33 ($[\alpha]_D$ - 49.2 (c 1.3, CHCl₃)).

Acknowledgment. This study was supported by NSF Grant CHE-8518801 and in part by the UC Riverside Intramural Research Fund. K.B. acknowledges receipt of a postdoctoral fellowship from the Deutsche Forschungsgemeinschaft, Federal Republic of Germany; and R.G. acknowledges receipt of a Chancellor's Patent Fund grant from UC Riverside for partial support. We are very grateful to Professor W. A. Ayer for providing the optical rotation of sterpurene and Dr. C. Abell for informing us of his results prior to publication. We also thank Professor R. D. Little and Professor E.-I. Negishi for providing us with additional experimental details. Purchase of the GE GN 500 was made possible in parts by grants from the NSF (DMB 8604091), the Department of Energy (FG03-86FR13535), and the NIH (PHS BRSG 2 507).

Registry No. (\pm)-4 (isomer 1), 119904-10-8; (\pm)-4 (isomer 2), 119904-11-9; (-)-5 (isomer 1), 114636-41-8; (-)-5 (isomer 2), 114715-41-2; (\pm)-5 (isomer 1), 119904-14-2; (\pm)-5 (isomer 2), 119904-15-3; (-)-6, 114636-39-4; (\pm)-6, 119904-12-0; (\pm)-6 benzoate, 119795-88-9; (\pm)-7, 119795-76-5; (\pm)-8, 79579-56-9; (\pm)-13a, 119795-77-6; (\pm)-13b, 119795-90-3; (\pm)-14a, 119795-78-7; (\pm)-14b, 119795-91-4; (\pm)-15a, 119795-88-0; (\pm)-16, 119795-81-2; (\pm)-18a, 119795-82-3; (\pm)-18b, 119795-80-1; (\pm)-17, 119795-81-2; (\pm)-18a, 119795-82-3; (\pm)-18b, 119795-83-4; (\pm)-20 (isomer 1), 119795-84-5; (\pm)-20 (isomer 2), 119905-58-7; (\pm)-21, 119795-85-6; (-)-22, 114715-40-1; (\pm)-22, 114636-42-9; 23, 92144-00-8; 24a, 42340-98-7; 24b, 73671-79-1; 25a, 119818-77-8; 25b, 114636-44-1; 26a, 119795-86-7; 26b, 119795-92-5; 27, 87413-09-0; 28, 119795-87-6; (-)-33, 114636-43-0; (\pm)-33, 119904-13-1; HC=C(CH₂₁₂Br, 38771-21-0.

Supplementary Material Available: Spectral data for all new compounds, discussion of resonance assignments for diene 33 and sterpurene, procedures for the preparation of (-)-22 (via Chirald reduction of 28), 25a, 28, and detailed procedures for the 2D NMR experiments (31 pages). Ordering information is given on any current masthead page.

Novel Lactam Synthesis by Use of a Combination System of Carbonylation and Nitrogenation¹

Yasuhiro Uozumi, Naofumi Kawasaki, Eiko Mori, Miwako Mori,* and Masakatsu Shibasaki*

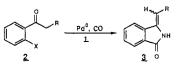
Contribution from the Faculty of Pharmaceutical Sciences, Hokkaido University, Sapporo 060, Japan. Received September 6, 1988. Revised Manuscript Received December 16, 1988

Abstract: An amide unit was constructed from aryl halide and titanium-isocyanate complex prepared from $TiCl_4$ under atmospheric pressure of molecular nitrogen and carbon monoxide in the presence of a palladium catalyst. With this combination system of carbonylation and nitrogenation, isoindolinone and quinazolinone derivatives were synthesized from *o*-halophenyl alkyl ketone in one step. The reaction proceeds through the oxidative addition of enol lactone, generated by palladium-catalyzed carbonylation to *o*-halophenyl alkyl ketone, to titanium-isocyanate complex.

Compared to the impressive development of molecular nitrogen fixation by a variety of transition metal,² incorporation of nitrogen into organic compounds using these nitrogen-metal complexes has received only scant attention. Therefore, the use of dinitrogen

Scheme I

 $\begin{array}{c} \text{TiCl}_3 \text{ or TiCl}_4 & \frac{\text{THF}, Mg}{N_2} \text{ [THF} \text{Mg}_2\text{Cl}_2 \text{-TiN]} & \frac{\text{CO}_2(1a]\text{m})}{\text{rl}} \text{ [3THF} \text{Mg}_2\text{Cl}_20 \text{-TINCO}1 \\ \text{rt} & 1 \end{array}$



gas in organic synthesis is still a major challenge. Recently, we have reported³ a new nitrogenation method for amide and imide

⁽¹⁾ This is paper 2 of the series "Incorporation of Molecular Nitrogen into Organic Compounds".

⁽²⁾ For reviews: (a) Dilworth, J. R.; Richards, R. L. In Comprehensive Organometallic Chemistry; Pergamon Press: New York, 1982; Vol. 8, 1073.
(b) George, T. A. In Homogeneous Catalysis with Metal Phosphine Complexes; Pinolet, L. H., Ed.; Plenum Press: New York, 1983; p 405. (c) Hidai, M. In Molybdenum Enzyme; Spiro, T. G., Ed.; Wiley: New York, 1985; p 285.